Instructions

Tektronix

RM2000 Rackmount Kit 071-1103-00

Warning

These instructions are for qualified personnel only. To avoid personal injury, do not assemble or install this rack mount unless you are qualified to do so.

www.tektronix.com



Copyright © Tektronix, Inc. All rights reserved.

Tektronix products are covered by U.S. and foreign patents, issued and pending. Information in this publication supercedes that in all previously published material. Specifications and price change privileges reserved.

Tektronix, Inc., P.O. Box 500, Beaverton, OR 97077

TEKTRONIX and TEK are registered trademarks of Tektronix, Inc.

WARRANTY

Tektronix warrants that the products that it manufactures and sells will be free from defects in materials and workmanship for a period of one (1) year from the date of shipment from an authorized Tektronix distributor. If a product proves defective within the respective period, Tektronix will provide repair or replacement as described in the complete warranty statement.

To arrange for service or obtain a copy of the complete warranty statement, please contact your nearest Tektronix sales and service office.

EXCEPT AS PROVIDED IN THIS SUMMARY OR THE APPLICABLE WARRANTY STATEMENT, TEKTRONIX MAKES NO WARRANTY OF ANY KIND, EXPRESS OR IMPLIED, INCLUDING WITHOUT LIMITATION THE IMPLIED WARRANTIES OF MERCHANTABILITY AND FITNESS FOR A PARTICULAR PURPOSE. IN NO EVENT SHALL TEKTRONIX BE LIABLE FOR INDIRECT, SPECIAL OR CONSEQUENTIAL DAMAGES.

Contacting Tektronix

Technical support

Email: techsupport@tektronix.com

1-800-833-9200, select option 3* 6:00 a.m. - 5:00 p.m. Pacific time

* This phone number is toll free in North America. After office hours, please leave a voice mail message. Outside North America, contact a Tektronix sales office or distributor; see the Tektronix web site for a list of offices.

RM2000 Rackmount Kit

The RM2000 is designed for use with the TDS1000/2000 Series oscilloscopes.

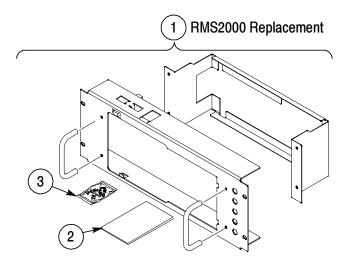


Figure 1: RM2000 Rackmount Kit parts

Figure 1-x	Part number	Description
1-1	RM2000	RM2000 Rackmount Kit, includes a front and back panel set, 2 handles, Instructions, bag of screws
1-2	071-1103-XX	RM2000 Rackmount Kit - Instructions
1-3	016-0099-XX	Standard mounting hardware in plastic bag, includes:
	not saleable	4 ea (for handles) screws 8-32 x 1/2 phil pan, #8 med splt L/W
	not saleable	4 ea screw M 5×16 oval head phil, flat washers
	not saleable	4 ea screw M 6 x 16 oval head phil, flat washers
	not saleable	6 ea nut 8-32 x 11/32 keps, #10 finish washers
	not saleable	4 ea 10-32 x 3/4 poz, 12-24 x 3/4 poz, flat washers

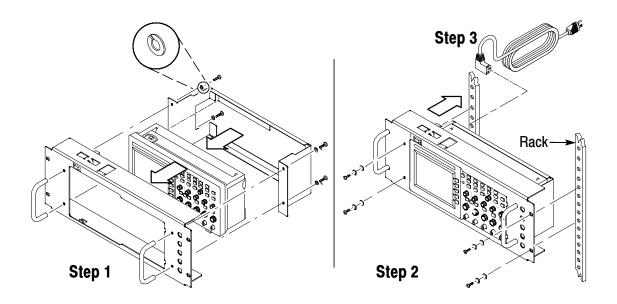


Figure 2: RM2000 Rackmount assembly

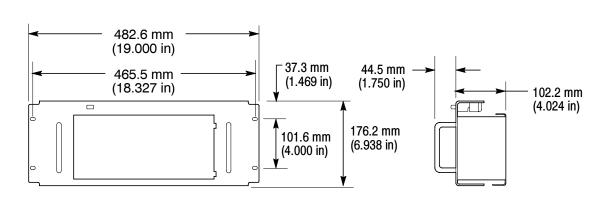


Figure 3: Dimensions of the RM2000 Rackmount